Object Recognition

15-494 Cognitive Robotics David S. Touretzky & Ethan Tira-Thompson

Carnegie Mellon Spring 2009

What Makes Object Recognition Hard?

- Translation invariance
- Scale invariance
- Rotation invariance (2D)
- Rotation invariance (3D)
- Occlusion
- Figure/ground segmentation (where is the object?)
- Articulated objects (limbs, scissors)

Template Matching

- Simplest possible object recognition scheme.
- Compare template pixels against image pixels at each image position.





Template



Match Score

Template Matcher

```
Sketch<uint> templateMatch(const Sketch<uchar> &sketch,
     Sketch<uchar> &kernel, int istart, int jstart, int width, int height)
{
  Sketch<uint> result("templateMatch("+sketch->getName()+")",sketch);
  result->setColorMap(jetMapScaled);
  int const npix = width * height;
  int const di = - (int)(width/2);
  int const dj = - (int)(height/2);
  for (int si=0; si<sketch.width; si++)</pre>
    for (int sj=0; sj<sketch.height; sj++) {</pre>
      int sum = 0:
      for (int ki=0: ki<width: ki++)</pre>
        for (int kj=0; kj<height; kj++) {</pre>
          int k pix = kernel(istart+ki,jstart+kj);
            if ( si+di+ki >= 0 && si+di+ki < sketch.width &&
                  s_{j+d_{j+k_{j}}} \ge 0 \& s_{j+d_{j+k_{j}}} < sketch.height ) {
              int s_pix = sketch(si+di+ki,sj+dj+kj);
              sum += (s pix - k pix) * (s pix - k pix);
            }
            else
              sum += k pix * k pix;
        }
      result(si,sj) = uint(65535 - sqrt(sum/float(npix)));
    }
  result -= result->min();
  return result;
}
```


15-494 Cognitive Robotics

02/23/09


Limited Invariance Properties



Original



Occluded



Rotated



Flipped



Sideways

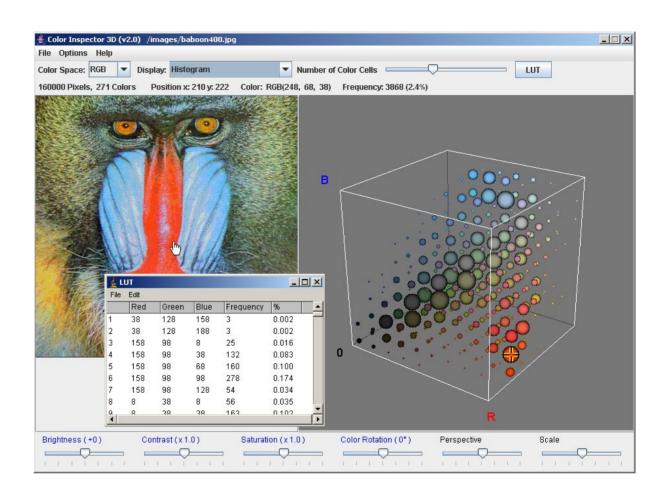


Diagonal

02/23/09

Color Histograms (Swain)

- Invariant to translation,
 2D rotation,
 and scale.
- Handles some occlusion.
- But assumes object has already been segmented.



Object Classes



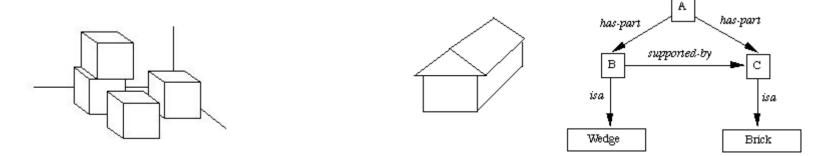


Test Images

Figure from M. A. Stricker, http://www.cs.uchicago.edu/files/tr_authentic/TR-92-22.ps


Blocks World Vision


- One of the earliest computer vision domains.
 - Roberts (1965) used line drawings of block scenes: the first "computer vision" program.
- Simplified problem because shapes were regular.
 - Occlusions could be handled.
- Still a hard problem. No standard blocks world vision package exists.



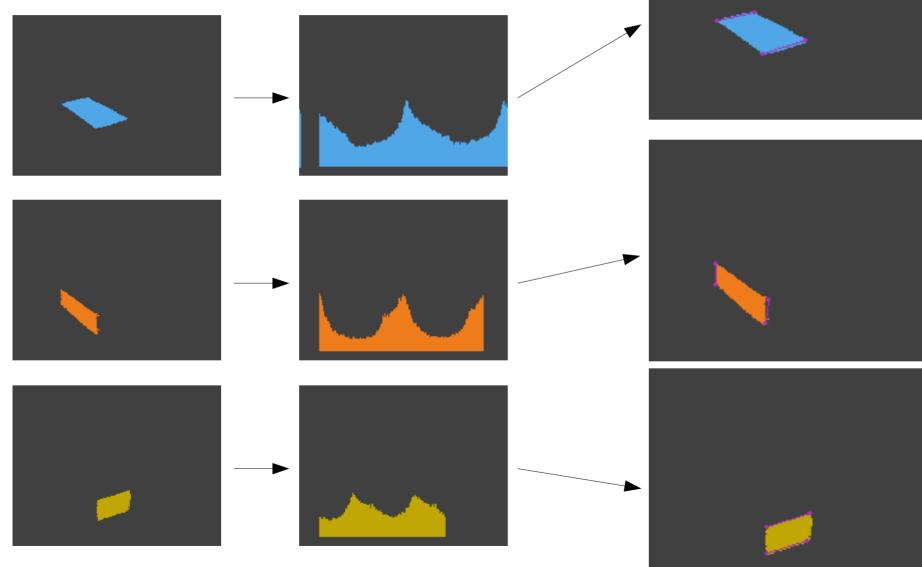
AIBO Blocks World

- Matt Carson's senior thesis (CMU CSD, 2006).
- Goal: recover positions, orientations, and sizes of blocks.

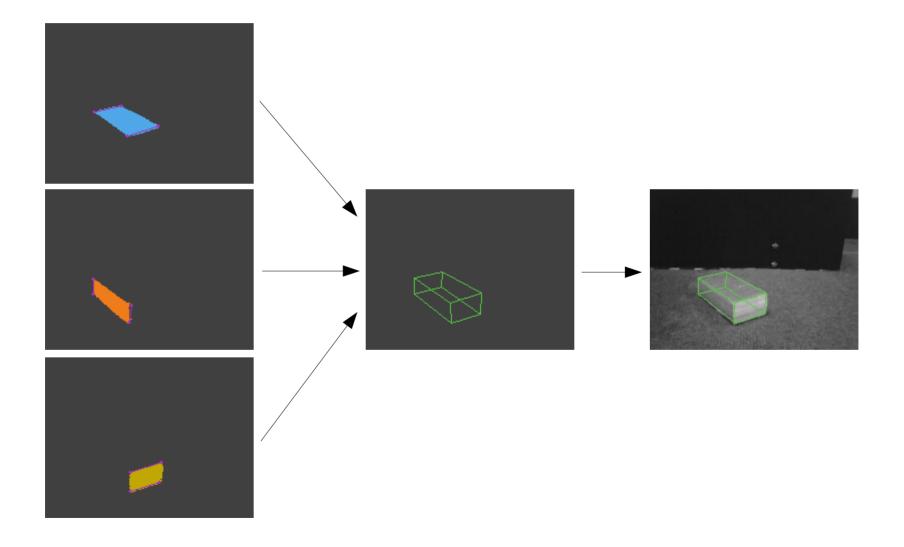




Find the Block Faces



Find the Block From the Faces



SIFT (Lowe, 2004)

- Scale-Invariant Feature Transform
- Can recognize objects independent of scale, translation, rotation, or occlusion.
- Can segment cluttered scenes.
- Slow training, but fast recognition.



How Does SIFT Work?

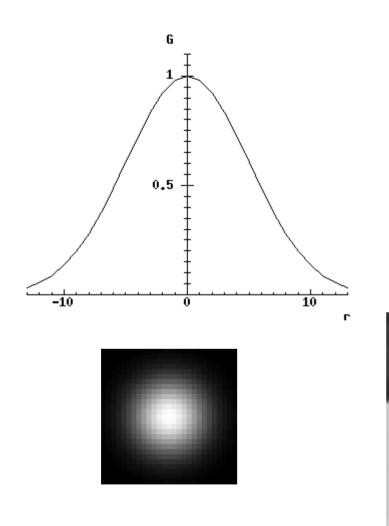
- Generate large numbers of features that densely cover each training object at various scales and orientations.
- A 500 x 500 pixel image may generate 2000 stable features.
- Store these features in a library.
- For recognition, find clusters of features present in the image that agree on the object position, orientation, and scale.



SIFT Feature Generation

- 1) Scale-space extrema detection
 - Use differences of Gaussians to find potential interest points.
- 2) Keypoint localization
 - Fit detailed model to determine location and scale.
- 3) Orientation assignment
 - Assign orientations based on local image gradients.
- 4) Keypoint descriptor
 - Extract description of local gradients at selected scale.

Gaussian Smoothing

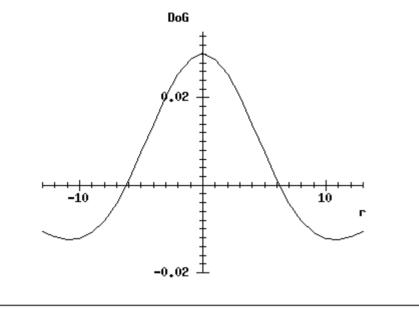






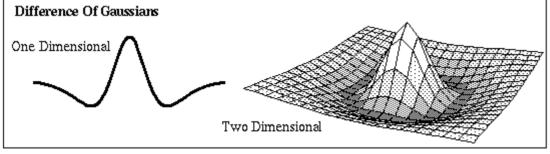


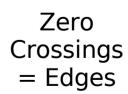
Difference of Gaussians: Edge Detection



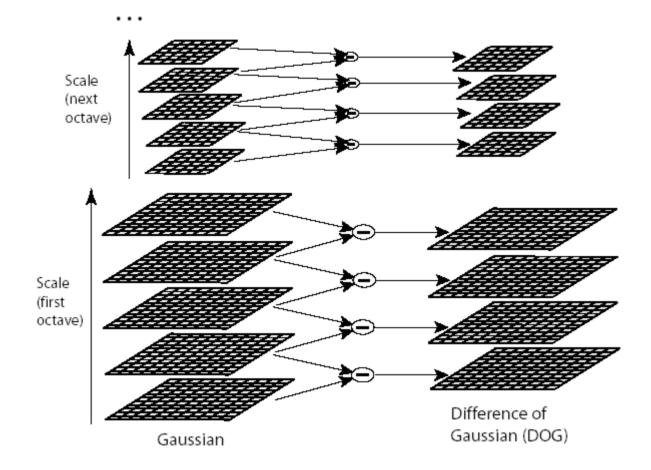


Difference of Gaussians





Scale Space



Scale Space Extrema

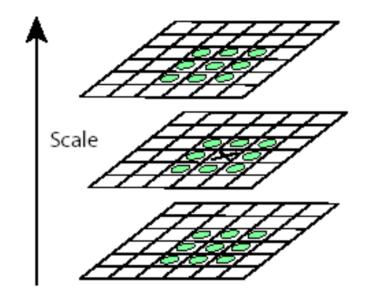


Figure 2: Maxima and minima of the difference-of-Gaussian images are detected by comparing a pixel (marked with X) to its 26 neighbors in 3x3 regions at the current and adjacent scales (marked with circles).

Filtering the Features




Figure 5: This figure shows the stages of keypoint selection. (a) The 233x189 pixel original image. (b) The initial 832 keypoints locations at maxima and minima of the difference-of-Gaussian function. Keypoints are displayed as vectors indicating scale, orientation, and location. (c) After applying a threshold on minimum contrast, 729 keypoints remain. (d) The final 536 keypoints that remain following an additional threshold on ratio of principal curvatures.

Keypoint Descriptors

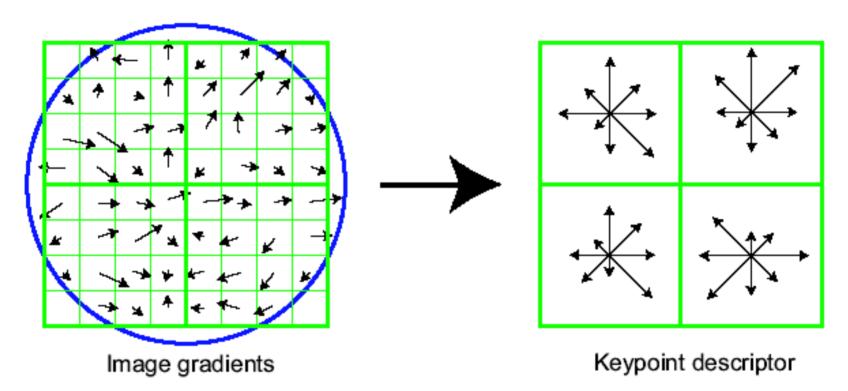


Figure 7: A keypoint descriptor is created by first computing the gradient magnitude and orientation at each image sample point in a region around the keypoint location, as shown on the left. These are weighted by a Gaussian window, indicated by the overlaid circle. These samples are then accumulated into orientation histograms summarizing the contents over 4x4 subregions, as shown on the right, with the length of each arrow corresponding to the sum of the gradient magnitudes near that direction within the region. This fi gure shows a 2x2 descriptor array computed from an 8x8 set of samples, whereas the experiments in this paper use 4x4 descriptors computed from a 16x16 sample array.





Figure 13: This example shows location recognition within a complex scene. The training images for locations are shown at the upper left and the 640x315 pixel test image taken from a different viewpoint is on the upper right. The recognized regions are shown on the lower image, with keypoints shown as squares and an outer parallelogram showing the boundaries of the training images under the affi ne transform used for recognition.

Real-Time SIFT Example

Fred Birchmore used SIFT to recognize soda cans.

http://eyecanseecan.blogspot.com/

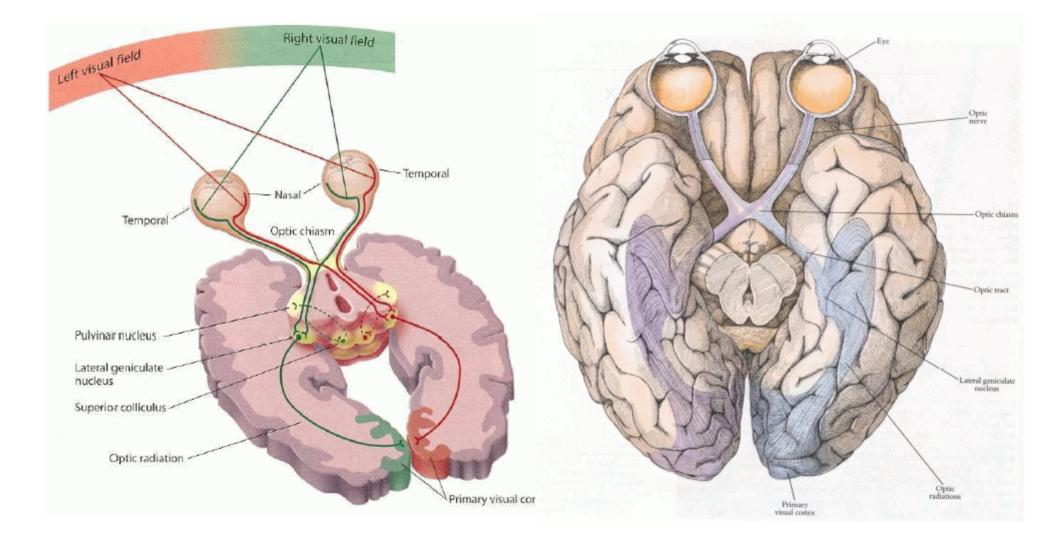


See demo videos on his blog.

SIFT in Tekkotsu

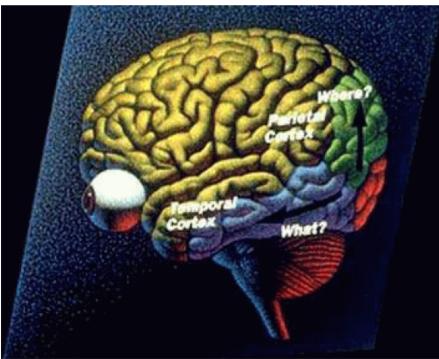
- Lionel Heng did a SIFT implementation as his class project in 2006.
- Xinghao Pan is implementing a SIFT tool for Tekkotsu:
 - Allow users to construct libraries of objects
 - Each object has a collection of representative images
 - User can control which SIFT features to use for matching
 - Java GUI provides for easy management of the library
- How to integrate SIFT with the dual coding system?
 - Object scale can be used to estimate distance
 - Match in camera space must be converted to local space

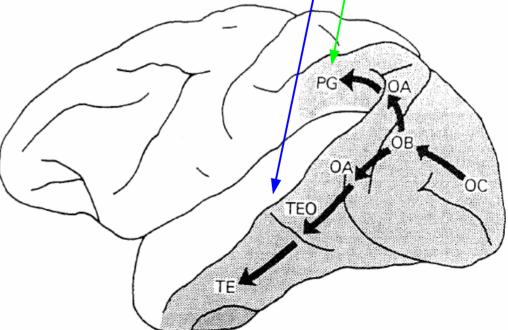
Object Recognition in the Brain



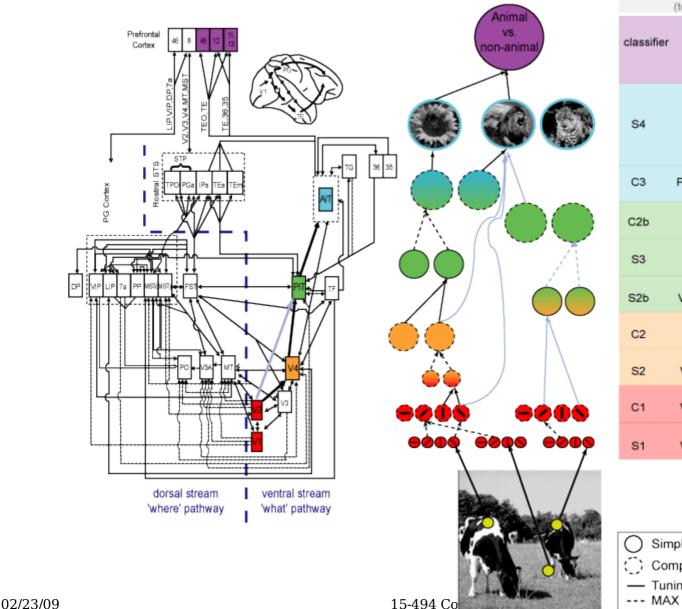
Object Recognition in the Brain

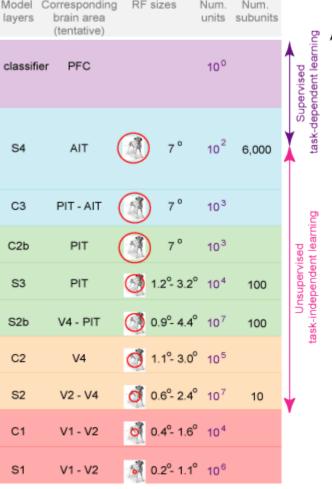
- Mishkin & Ungerleider: dual visual pathways.
 - The dorsal, "where" pathway lies in parietal cortex. -
 - The ventral, "what" pathway lies in temporal cortex.
 - Lesions to these areas yield very specific effects.





Serre & Poggio (PAMI 2007): **Model Based on Temporal Cortex**





Simple cells Complex cells

Tuning

Main routes

Bypass routes

To Learn More About Computer and Biological Vision

- Take Tai Sing Lee's Computer Vision class, 15-385.
- Take Tai Sing Lee's Computational Neuroscience class, 15-490.
- There are many books on this subject. One of the classics is "Vision" by David Marr.