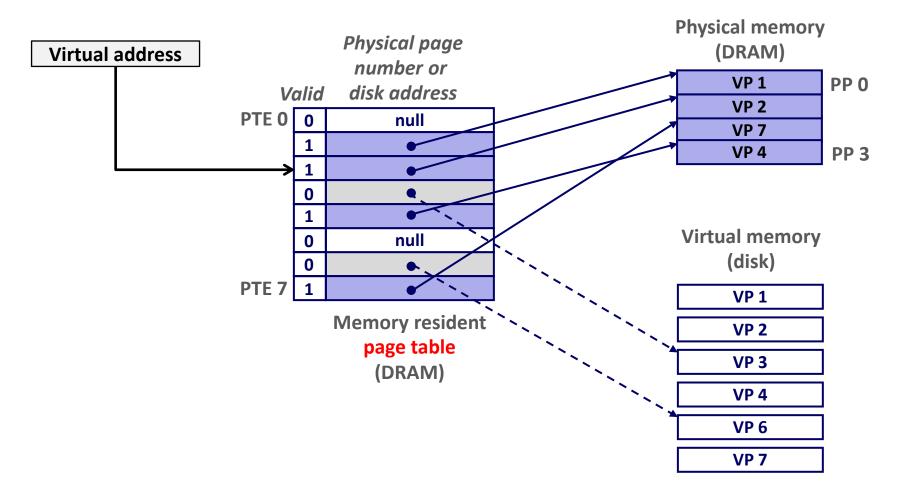
Virtual Memory: Systems

15-213/14-513/15-513: Introduction to Computer Systems 17th Lecture, March 22, 2022

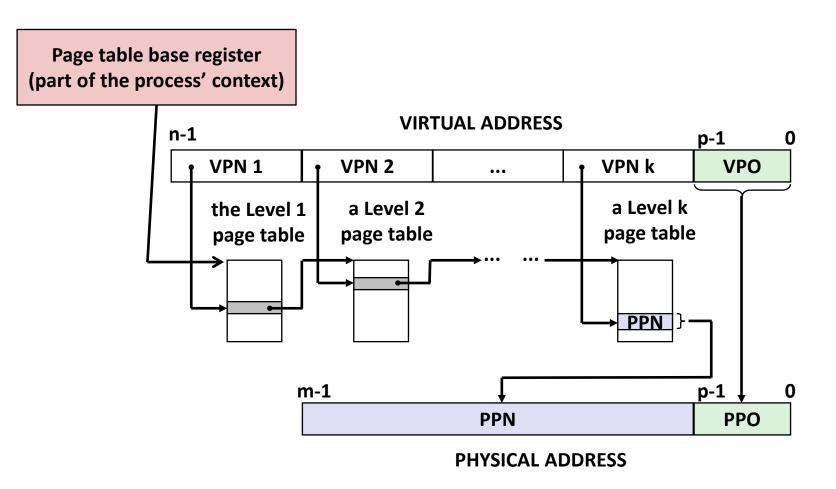
Review: Virtual Memory & Physical Memory



A page table contains page table entries (PTEs) that map virtual pages to physical pages.

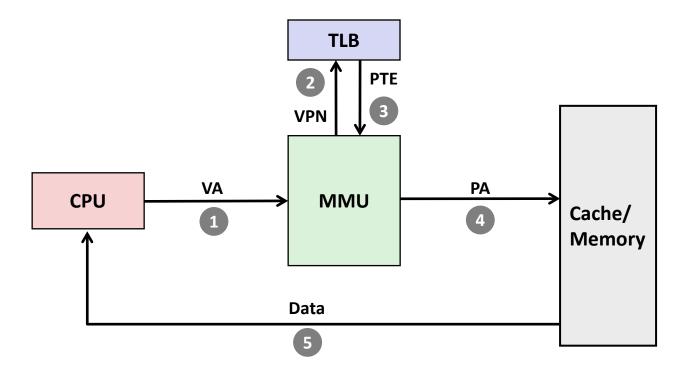
Translating with a k-level Page Table

Having multiple levels greatly reduces page table size



Translation Lookaside Buffer (TLB)

A small cache of page table entries with fast access by MMU

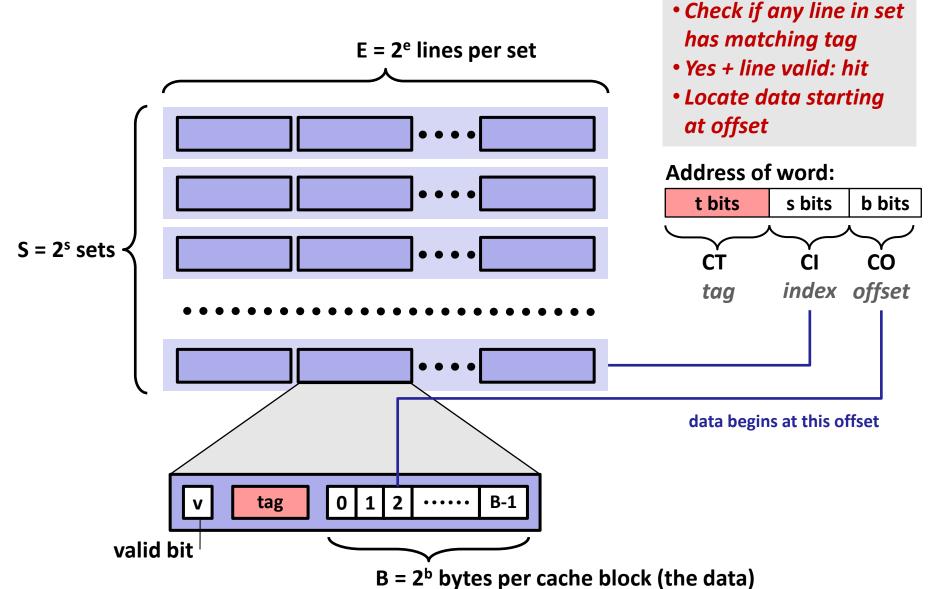


Typically, a TLB hit eliminates the k memory accesses required to do a page table lookup.

Steps for a READ:

Locate set

Recall: Set Associative Cache



s bits b bits

index offset

Address of word:

data begins at this offset

CT

Review of Symbols

Basic Parameters

- N = 2ⁿ: Number of addresses in virtual address space
- M = 2^m: Number of addresses in physical address space
- P = 2^p : Page size (bytes)

Components of the virtual address (VA)

TLBI: TLB index

TLBT: TLB tag

VPO: Virtual page offset

VPN: Virtual page number

0 1 2

E = 2^e lines per set

S = 2^s sets

valid bit

Components of the physical address (PA)

PPO: Physical page offset (same as VPO)

PPN: Physical page number

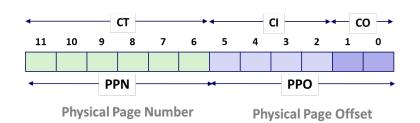
CO: Byte offset within cache line

CI: Cache index

CT: Cache tag

(bits per field for our simple example)

B = 2^b bytes per cache block (the data)



Today

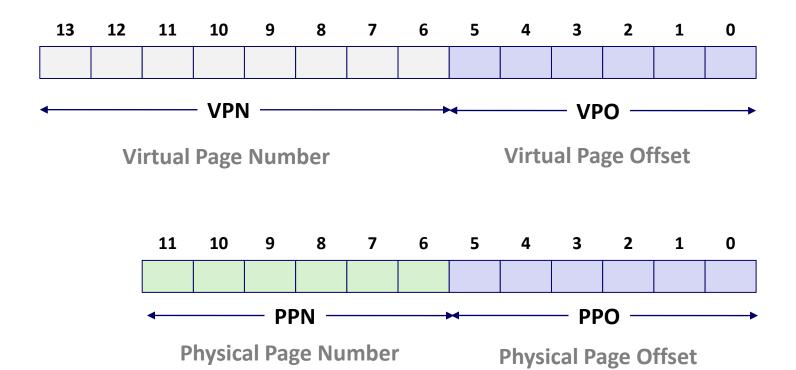
Simple memor	y system example	CSAPP 9.6.4
--------------	------------------	--------------------

- Memory mapping
 CSAPP 9.8

Simple Memory System Example

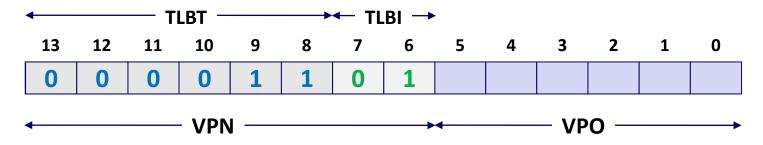
Addressing

- 14-bit virtual addresses
- 12-bit physical address
- Page size = 64 bytes



Simple Memory System TLB

- 16 entries
- 4-way associative



VPN = 0b1101 = 0x0D

Translation Lookaside Buffer (TLB)

Set	Tag	PPN	Valid									
0	03	-	0	09	0D	1	00	-	0	07	02	1
1	03	2D	1	02	-	0	04	_	0	0A	_	0
2	02	_	0	08	-	0	06	-	0	03	_	0
3	07	_	0	03	0D	1	0A	34	1	02	-	0

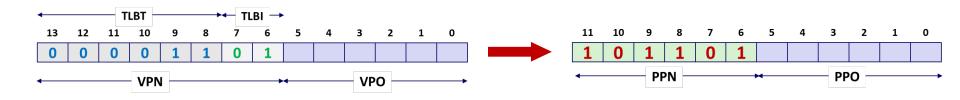
Simple Memory System Page Table

Only showing the first 16 entries (out of 256)

VPN	PPN	Valid
00	28	1
01	_	0
02	33	1
03	02	1
04	_	0
05	16	1
06	_	0
07	_	0

VPN	PPN	Valid
08	13	1
09	17	1
0A	09	1
ОВ	_	0
OC	ı	0
0 D	2D	1
0E	11	1
OF	0D	1

 $0x0D \rightarrow 0x2D$

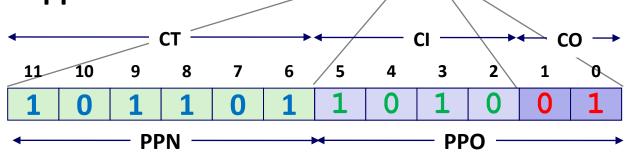


Simple Memory System Cache

- 16 lines, 4-byte cache line size
- Physically addressed

Direct mapped

V[0b00001101101001] = V[0x369]P[0b101101101001] = P[0xB69] = 0x15

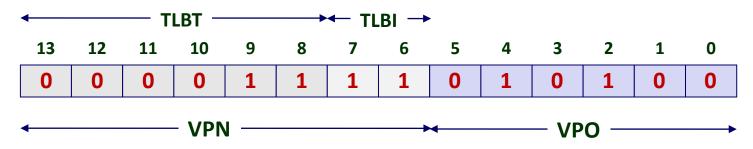


Idx	Tag	Valid	<i>B0</i>	B1	B2	В3
0	19	1	99	11	23	11
1	15	0	-	_	_	_
2	1B	1	00	02	04	08
3	36	0	1	-	-	-
4	32	1	43	6D	8F	09
5	0D	1	36	72	F0	1D
6	31	0	-	_	_	_
7	16	1	11	C2	DF	03

_						
Idx	Tag	Valid	В0	B1	B2	В3
8	24	1	3A	00	51	89
9	2D	0	-	_	_	_
Α	2D	1	93	15	DA	3B
В	0B	0	_	-	-	_
С	12	0	-	-	-	_
D	16	1	04	96	34	15
Е	13	1	83	77	1B	D3
F	14	0	_	_	_	_

Address Translation Example

Virtual Address: 0x03D4



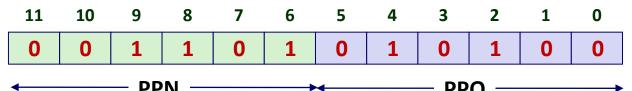
VPN **0x0F**

TLBI 0x3 TLBT 0x03 TLB Hit? Y Page Fault? N PPN: 0x0D

TLB

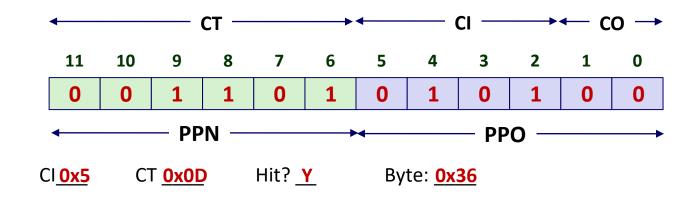
Set	Tag	PPN	Valid									
0	03	-	0	09	0D	1	00	_	0	07	02	1
1	03	2D	1	02	_	0	04	_	0	0A	_	0
2	02	-	0	08	_	0	06	_	0	03	_	0
3	07	_	0	03	0D	1	0A	34	1	02	_	0

Physical Address



Address Translation Example

Physical Address



Cache

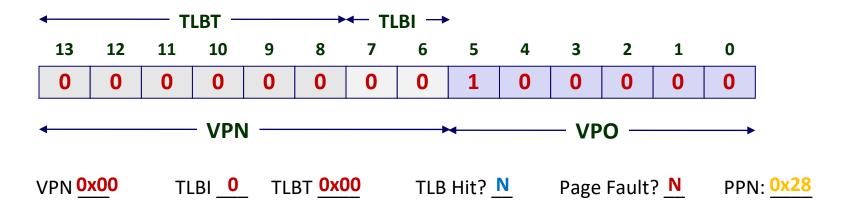
CO 0

ldx	Tag	Valid	В0	B1	B2	В3
0	19	1	99	11	23	11
1	15	0	_	_	_	_
2	1B	1	00	02	04	08
3	36	0	_	_	_	_
4	32	1	43	6D	8F	09
5	0D	1	36	72	F0	1D
6	31	0	_	_	-	-
7	16	1	11	C2	DF	03

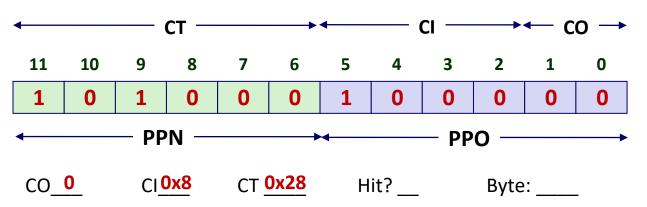
Idx	Tag	Valid	В0	B1	B2	В3
8	24	1	3A	00	51	89
9	2D	0	-	_	_	-
Α	2D	1	93	15	DA	3B
В	0B	0	_	_	_	_
С	12	0	_	_	_	_
D	16	1	04	96	34	15
E	13	1	83	77	1B	D3
F	14	0	_	_	_	_

Address Translation Example: TLB/Cache Miss

Virtual Address: 0x0020



Physical Address



Page table

i age table								
VPN	PPN	Valid						
00	28	1						
01	ı	0						
02	33	1						
03	02	1						
04	1	0						
05	16	1						
06	-	0						
07	_	0						

Bryant and O'Hallaron, Computer Systems: A Programmer's Perspective, Third Edition

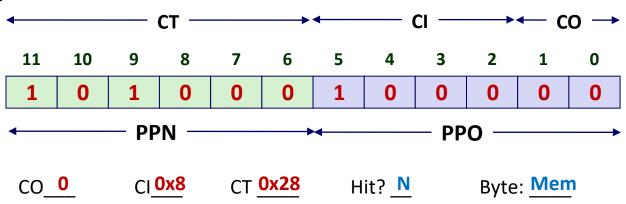
Address Translation Example: TLB/Cache Miss

Cache

ldx	Tag	Valid	В0	B1	B2	В3
0	19	1	99	11	23	11
1	15	0	_	_	_	_
2	1B	1	00	02	04	08
3	36	0	_	_	_	_
4	32	1	43	6D	8F	09
5	0D	1	36	72	F0	1D
6	31	0	_	_	_	-
7	16	1	11	C2	DF	03

ldx	Tag	Valid	В0	B1	B2	В3
8	24	1	3A	00	51	89
9	2D	0	_	_	_	_
Α	2D	1	93	15	DA	3B
В	0B	0	_	-	_	_
С	12	0	_	-	-	_
D	16	1	04	96	34	15
Е	13	1	83	77	1B	D3
F	14	0	_	_	_	_

Physical Address



Quiz Time!

Check out:

https://canvas.cmu.edu/courses/28101/quizzes/77024

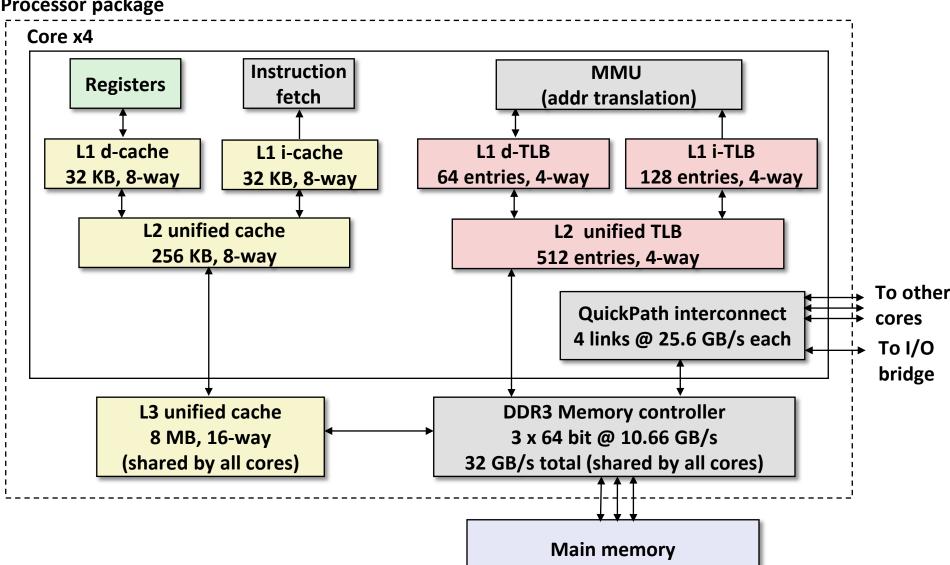
Today

- Simple memory system example
- Case study: Core i7/Linux memory system
- Memory mapping

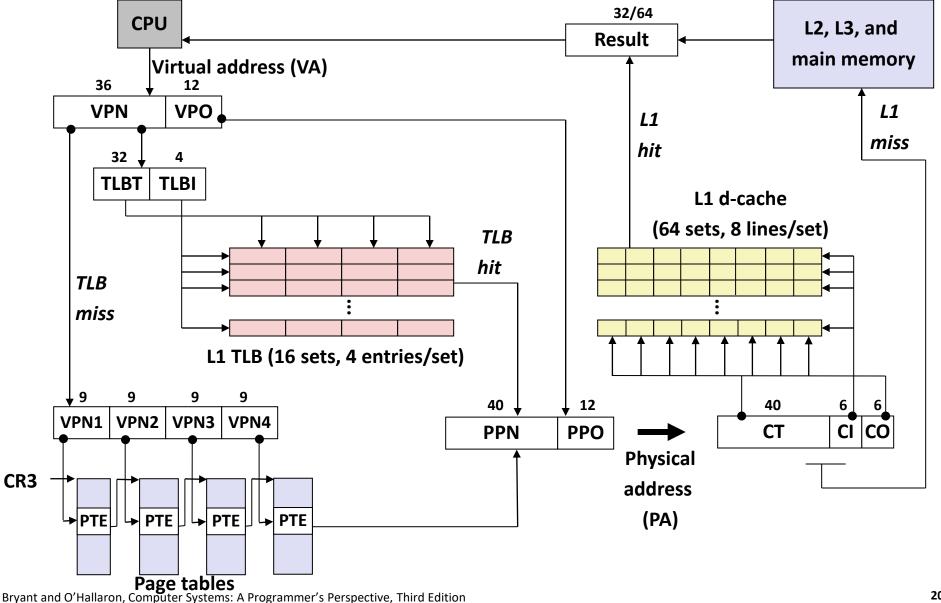
Intel Core i7 Memory System

Bryant and O'Hallaron, Computer Systems: A Programmer's Perspective, Third Edition

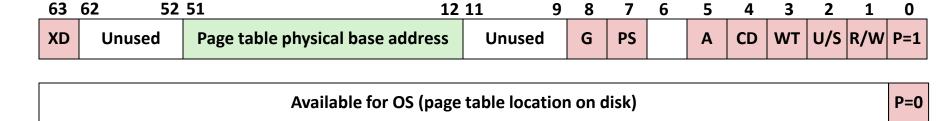
Processor package



End-to-end Core i7 Address Translation



Core i7 Level 1-3 Page Table Entries



Each entry references a 4K child page table. Significant fields:

P: Child page table present in physical memory (1) or not (0).

R/W: Read-only or read-write access access permission for all reachable pages.

U/S: user or supervisor (kernel) mode access permission for all reachable pages.

WT: Write-through or write-back cache policy for the child page table.

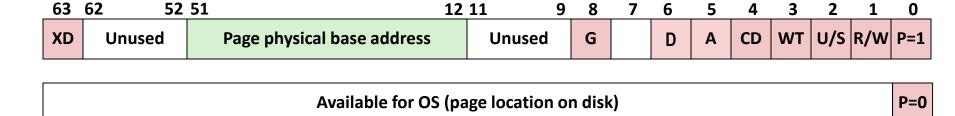
A: Reference bit (set by MMU on reads and writes, cleared by software).

PS: Page size either 4 KB or 4 MB (defined for Level 1 PTEs only).

Page table physical base address: 40 most significant bits of physical page table address (forces page tables to be 4KB aligned)

XD: Disable or enable instruction fetches from all pages reachable from this PTE.

Core i7 Level 4 Page Table Entries



Each entry references a 4K child page. Significant fields:

P: Child page is present in memory (1) or not (0)

R/W: Read-only or read-write access permission for child page

U/S: User or supervisor mode access

WT: Write-through or write-back cache policy for this page

A: Reference bit (set by MMU on reads and writes, cleared by software)

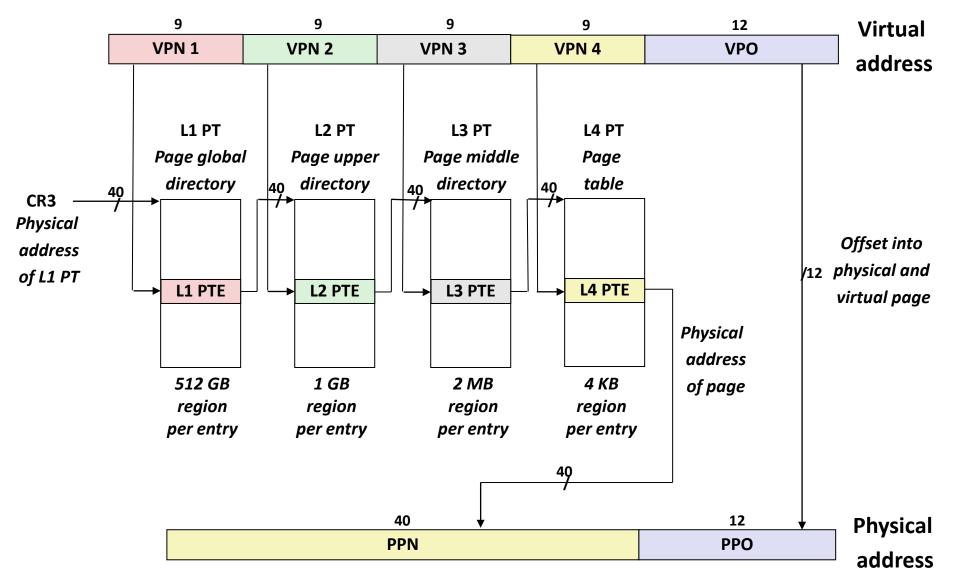
D: Dirty bit (set by MMU on writes, cleared by software)

G: Global page (don't evict from TLB on task switch)

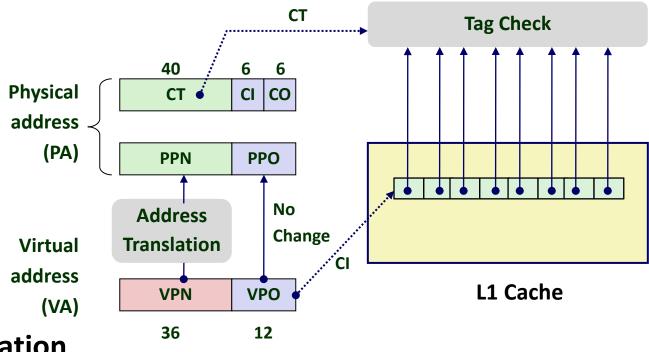
Page physical base address: 40 most significant bits of physical page address (forces pages to be 4KB aligned)

XD: Disable or enable instruction fetches from this page.

Core i7 Page Table Translation



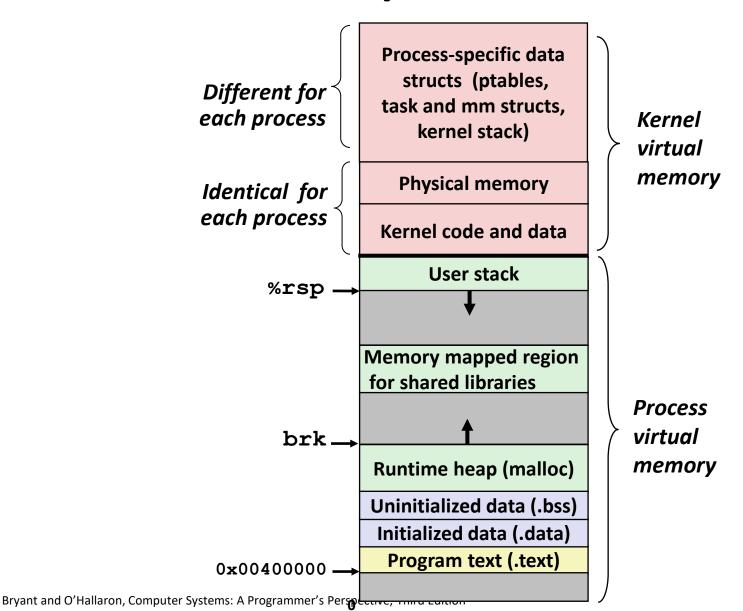
Cute Trick for Speeding Up L1 Access



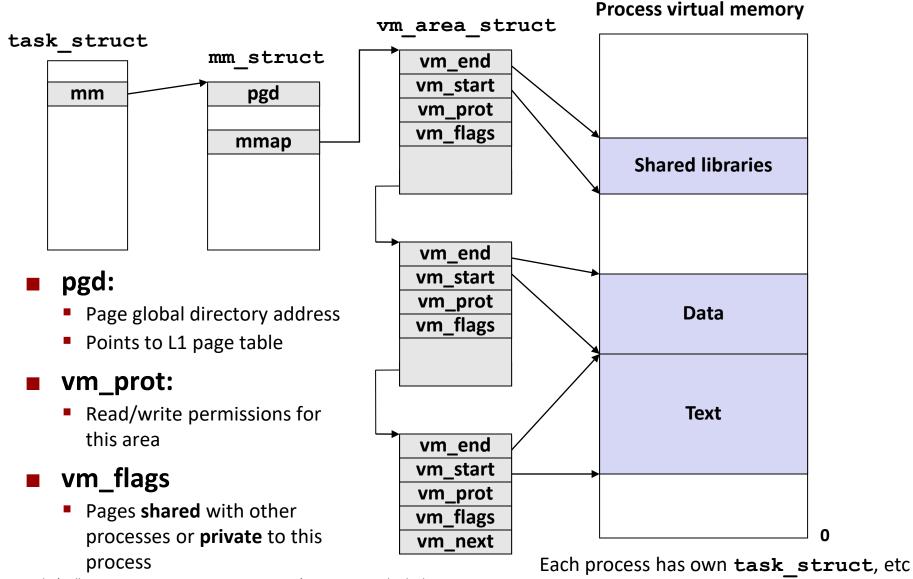
Observation

- Bits that determine CI identical in virtual and physical address
- Can index into cache while address translation taking place
- Generally we hit in TLB, so PPN bits (CT bits) available quickly
- "Virtually indexed, physically tagged"
- Cache carefully sized to make this possible

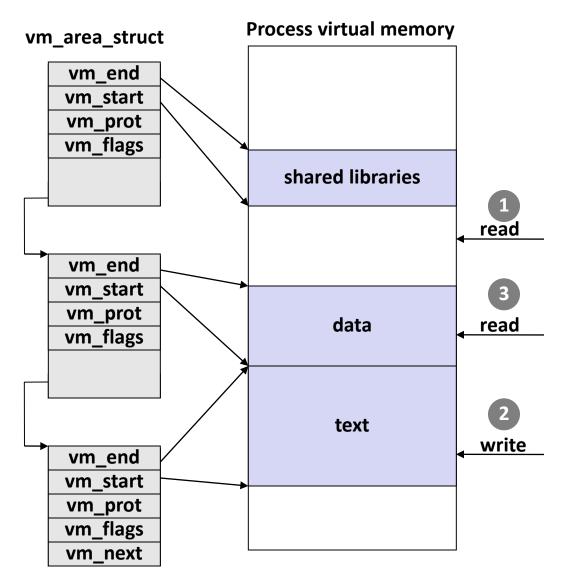
Virtual Address Space of a Linux Process



Linux Organizes VM as Collection of "Areas"



Linux Page Fault Handling



Segmentation fault: accessing a non-existing page

Normal page fault

Protection exception:

e.g., violating permission by writing to a read-only page (Linux reports as Segmentation fault)

Today

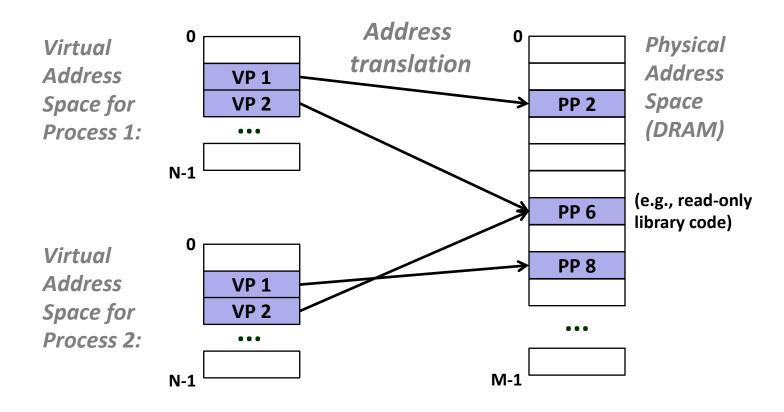
- Simple memory system example
- Case study: Core i7/Linux memory system
- Memory mapping

Memory Mapping

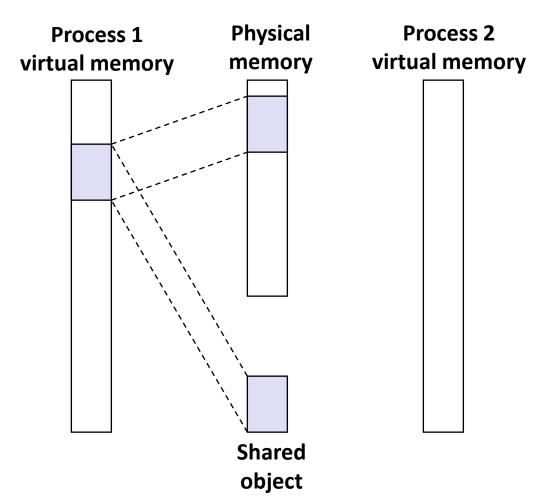
- VM areas initialized by associating them with disk objects.
 - Called memory mapping
- Area can be backed by (i.e., get its initial values from):
 - Regular file on disk (e.g., an executable object file)
 - Initial page bytes come from a section of a file
 - Anonymous file (e.g., nothing)
 - First fault will allocate a physical page full of 0's (demand-zero page)
 - Once the page is written to (dirtied), it is like any other page
- Dirty pages are copied back and forth between memory and a special swap file.

Review: Memory Management & Protection

Code and data can be isolated or shared among processes

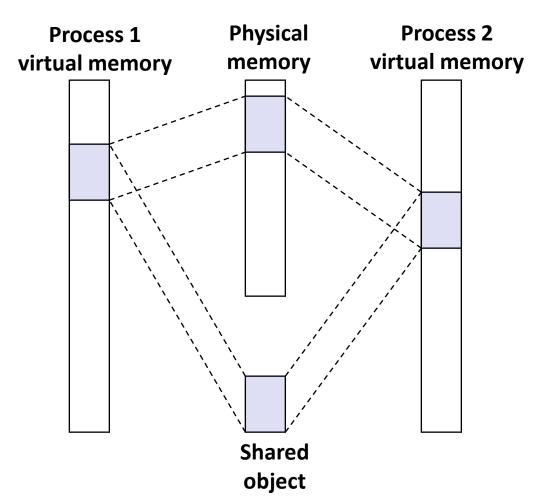


Sharing Revisited: Shared Objects



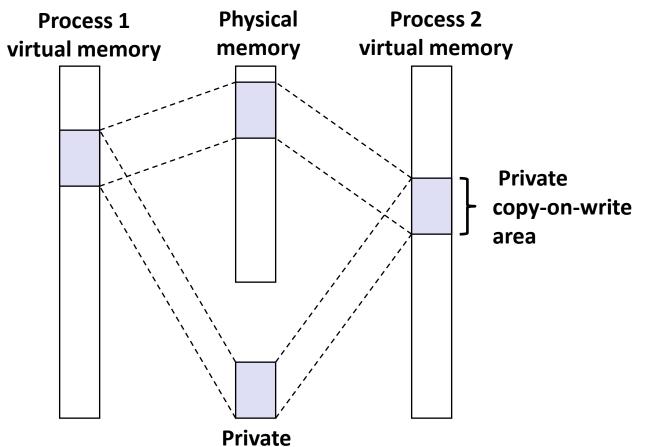
Process 1 maps the shared object (on disk).

Sharing Revisited: Shared Objects



- Process 2 maps the same shared object.
- Notice how the virtual addresses can be different.
- But, difference must be multiple of page size.

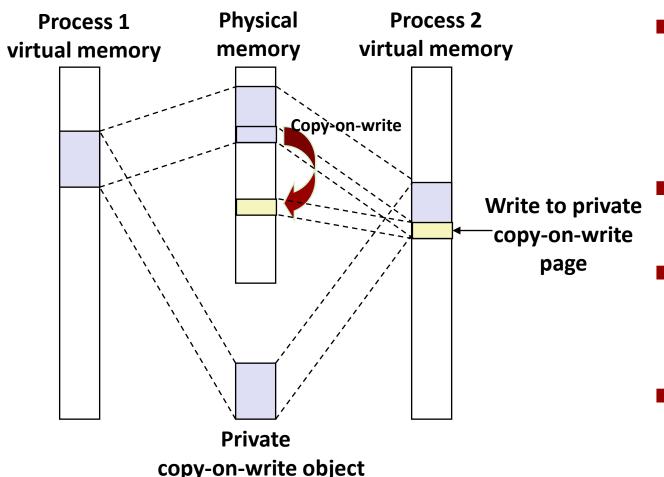
Sharing Revisited: Private Copy-on-write (COW) Objects



- Two processes mapping a private copy-on-write (COW) object
- Area flagged as private copy-onwrite
- PTEs in private areas are flagged as read-only

copy-on-write object

Sharing Revisited: Private Copy-on-write (COW) Objects



- Instruction writing to private page triggers protection fault.
- Handler creates new R/W page.
- Instruction restarts upon handler return.
- Copying deferred as long as possible!

34

Finding Shareable Pages

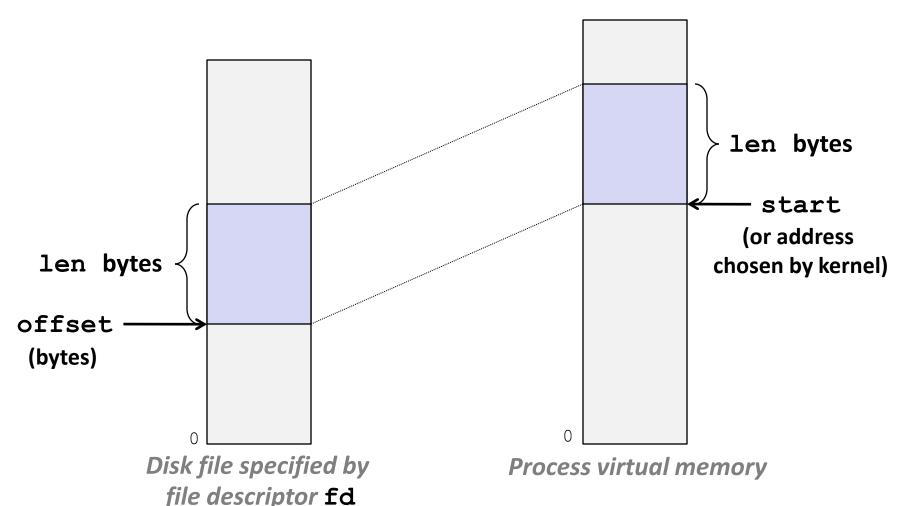
Kernel Same-Page Merging

- OS scans through all of physical memory, looking for duplicate pages
- When found, merge into single copy, marked as copy-on-write
- Implemented in Linux kernel in 2009
- Limited to pages marked as likely candidates
- Especially useful when processor running many virtual machines

User-Level Memory Mapping

- Map len bytes starting at offset offset of the file specified by file description fd, preferably at address start
 - start: may be 0 for "pick an address"
 - prot: PROT_READ, PROT_WRITE, PROT_EXEC, ...
 - flags: MAP_ANON, MAP_PRIVATE, MAP_SHARED, ...
- Return a pointer to start of mapped area (may not be start)

User-Level Memory Mapping



Uses of mmap

Reading big files

Uses paging mechanism to bring files into memory

Shared data structures

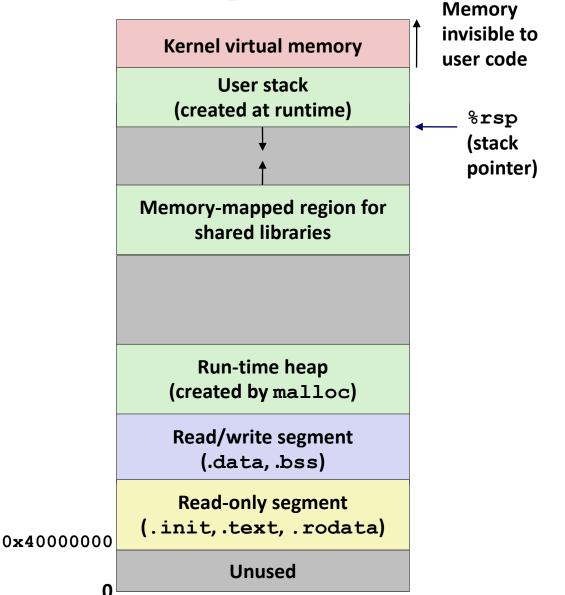
- When call with MAP_SHARED flag
 - Multiple processes have access to same region of memory
 - Risky!

File-based data structures

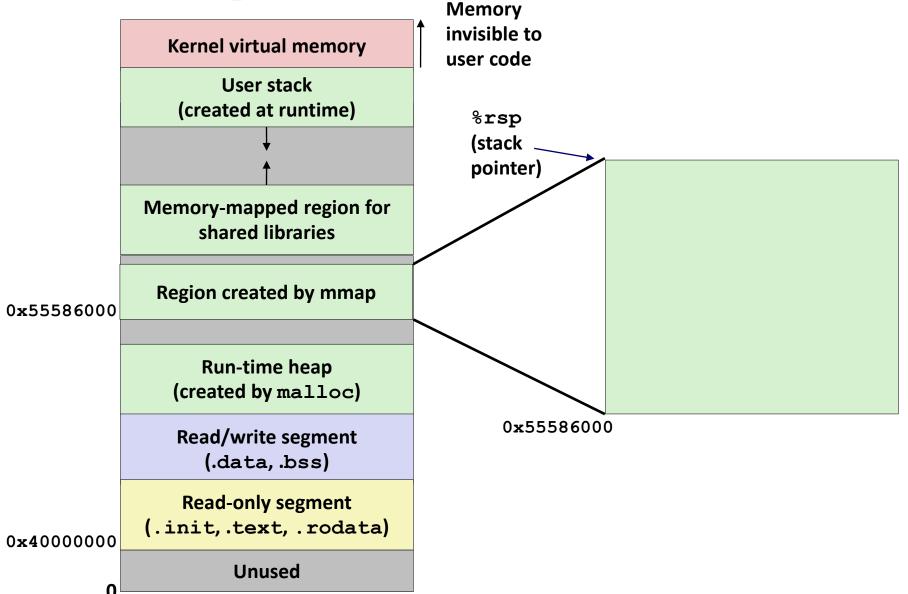
- E.g., database
- Give prot argument PROT_READ | PROT_WRITE
- When unmap region, file will be updated via write-back
- Can implement load from file / update / write back to file

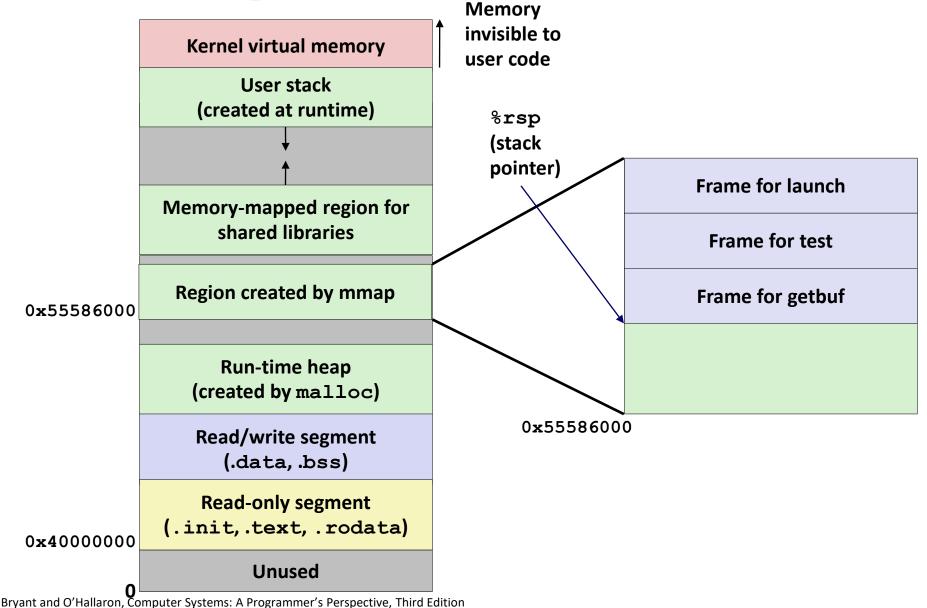
Example: Using mmap to Support Attack Lab

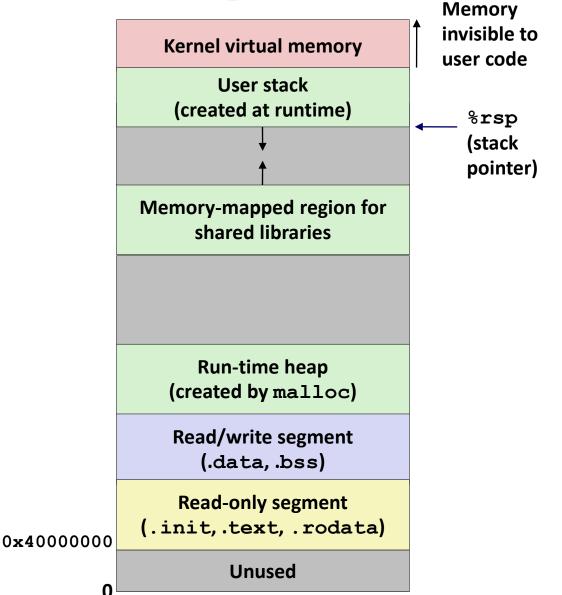
- Problem
 - Want students to be able to perform code injection attacks
 - Shark machine stacks are not executable
- Solution
 - Suggested by Sam King (now at UC Davis)
 - Use mmap to allocate region of memory marked executable
 - Divert stack to new region
 - Execute student attack code
 - Restore back to original stack
 - Remove mapped region



40







43

Summary

VM requires hardware support

- Exception handling mechanism
- TLB
- Various control registers

VM requires OS support

- Managing page tables
- Implementing page replacement policies
- Managing file system

VM enables many capabilities

- Loading programs from memory
- Providing memory protection

Allocate new region

Divert stack to new region & execute attack code

Restore stack and remove region

```
stack_top = new_stack + STACK_SIZE - 8;
asm("movq %%rsp,%%rax ; movq %1,%%rsp ;
movq %%rax,%0"
    : "=r" (global_save_stack) // %0
    : "r" (stack_top) // %1
);
launch(global_offset);
```

```
asm("movq %0,%%rsp"
    :
    : "r" (global_save_stack) // %0
);
munmap(new_stack, STACK_SIZE);
```